MEGI®-Cones

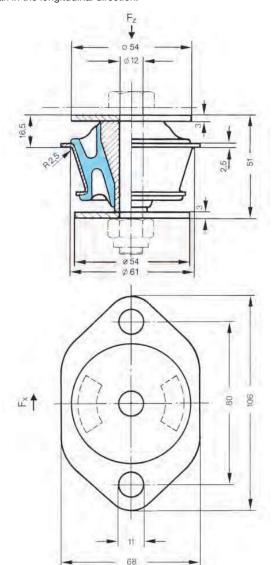
Megi cone

Part No. 786 025 S1

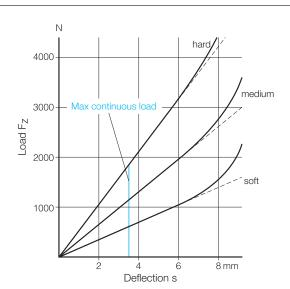
Versions:

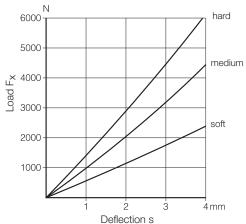
hard, medium, soft

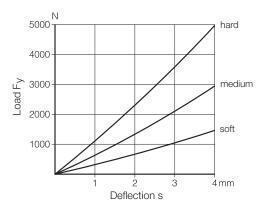
Special version for use as piston engine bearings. These cones have transverse radial recesses so that they are much softer in the transverse direction than in the longitudinal direction.











Max. tension force of central threaded mount on inner section of cone $F_V = 40 \ kN.$

